

Level 3

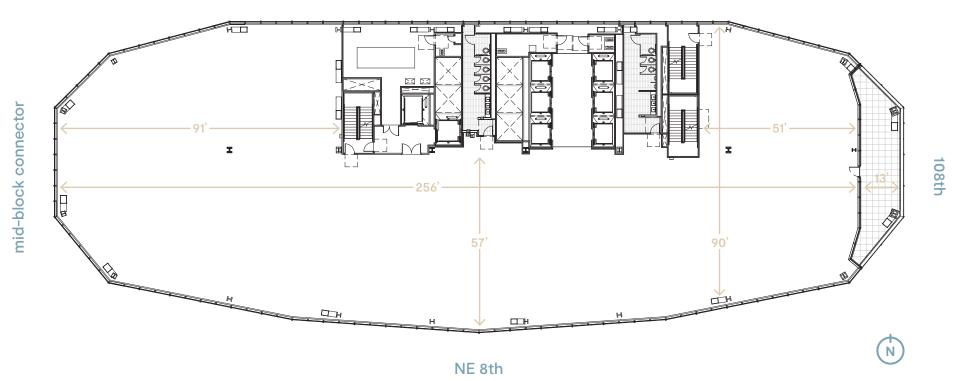
- 22,175 RSF
- 14' floor-to-floor ceiling height
- 10' drop ceiling

CBRE

Scotta Ashcraft, Senior V.P. (206) 292-6063 scotta.ashcraft@cbre.com

Tim Owens, Senior V.P. (425) 462-6913 tim.owens@cbre.com





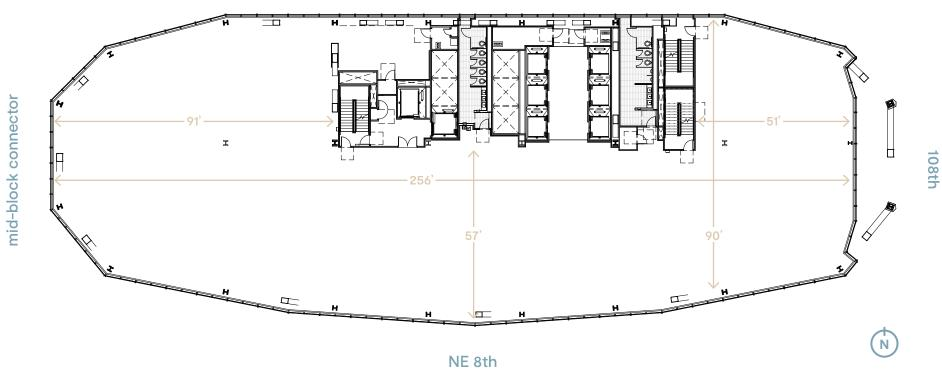
Level 4

- 23.789 RSF
- 14' floor-to-floor ceiling height
- 10' drop ceiling
- 580 SF balcony

CBRE

Scotta Ashcraft, Senior V.P. (206) 292-6063 scotta.ashcraft@cbre.com Tim Owens, Senior V.P. (425) 462-6913 tim.owens@cbre.com





Level 5

- 23,800 RSF
- 14' floor-to-floor ceiling height
- 10' drop ceiling

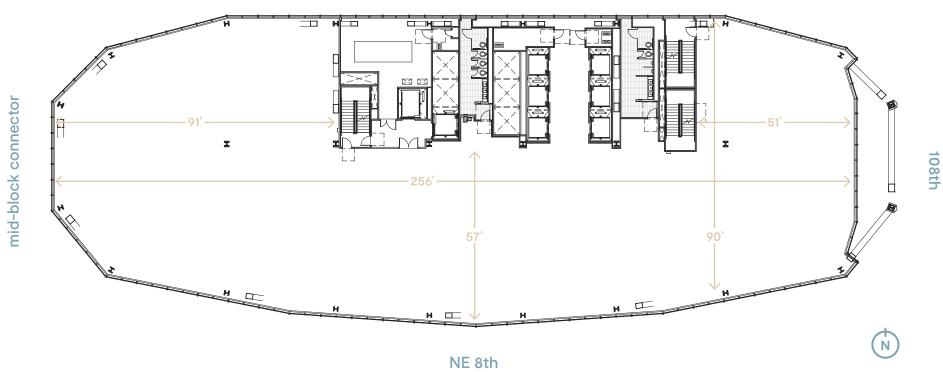
CBRE

Scotta Ashcraft, Senior V.P. (206) 292-6063 scotta.ashcraft@cbre.com

Tim Owens, Senior V.P. (425) 462-6913 tim.owens@cbre.com







Level 6

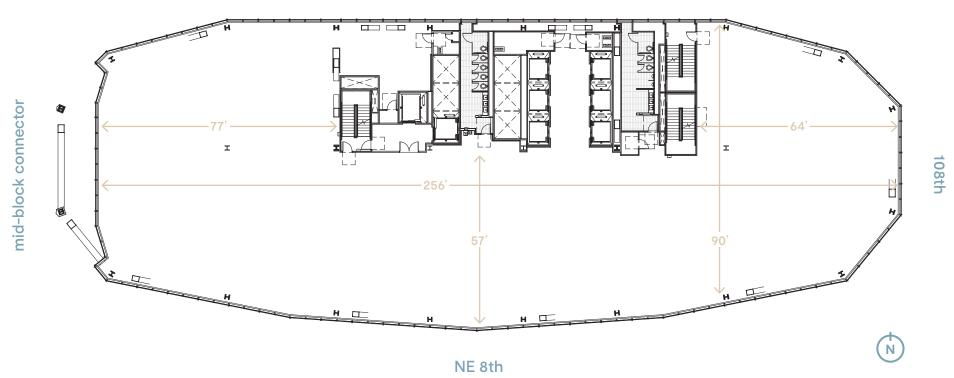
- 23,070 RSF
- 14' floor-to-floor ceiling height
- 10' drop ceiling

CBRE

Scotta Ashcraft, Senior V.P. (206) 292-6063 scotta.ashcraft@cbre.com

Tim Owens, Senior V.P. (425) 462-6913 tim.owens@cbre.com





Level 9

- 23,819 RSF
- 14' floor-to-floor ceiling height
- 10' drop ceiling

CBRE

Scotta Ashcraft, Senior V.P. (206) 292-6063 scotta.ashcraft@cbre.com

Tim Owens, Senior V.P. (425) 462-6913 tim.owens@cbre.com